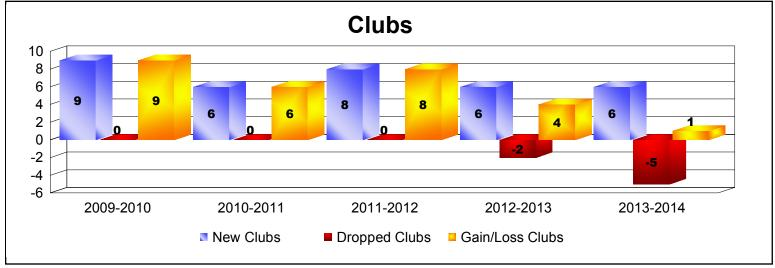
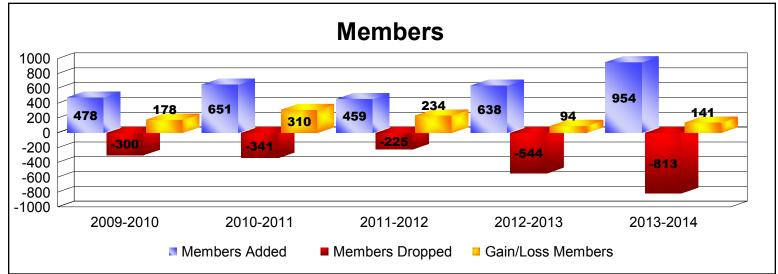
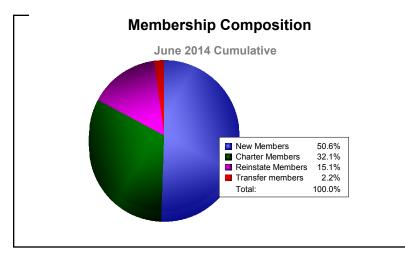
District 318 A

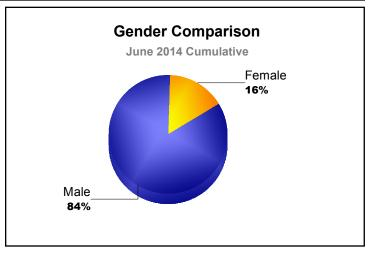
As of June 2014 Cumulative

Year	New Clubs	Dropped Clubs	Gain/ Loss Clubs	New Members	Charter Members	Reinstate Members	Transfer Members	Total Member Added	Total Members Dropped	Gain/ Loss Members
2009-2010	9	0	9	271	188	8	11	478	-300	178
2010-2011	6	0	6	440	170	38	3	651	-341	310
2011-2012	8	0	8	251	194	13	1	459	-225	234
2012-2013	6	-2	4	293	215	125	5	638	-544	94
2013-2014	6	-5	1	483	306	144	21	954	-813	141
Average	7	-1	6	348	215	66	8	636	-445	191









MBR0065 Page 1 of 1 9/2/2014 12:31:32PM